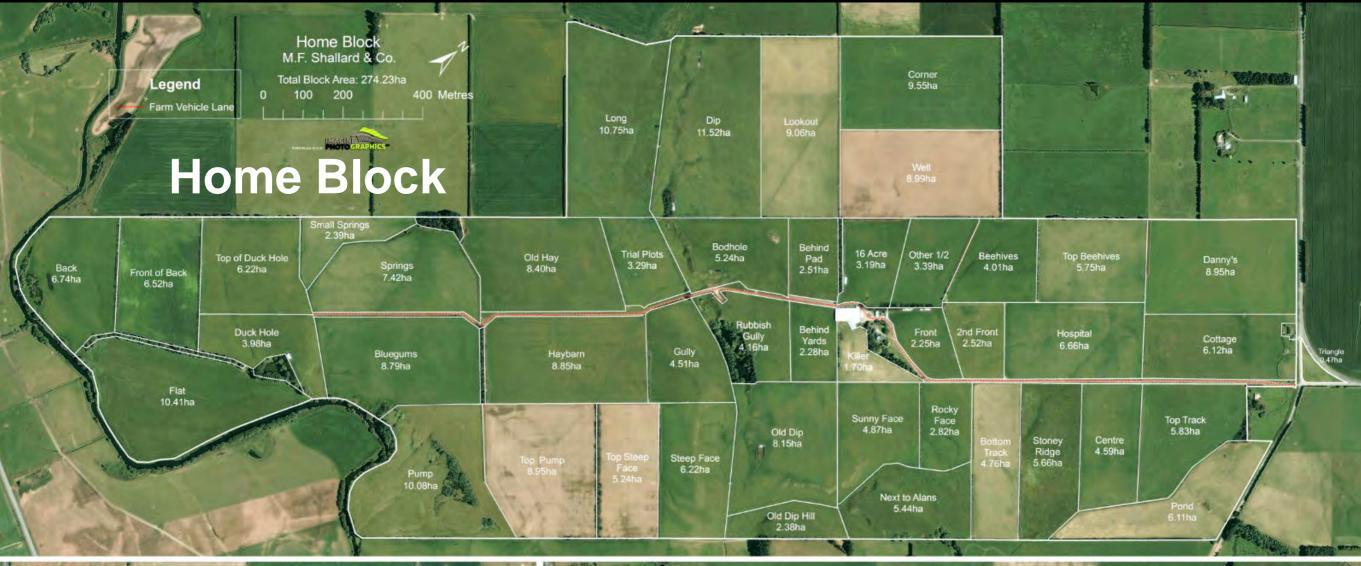


M F and T A Shallard

4th Generation Sheep Farm
Based in Riversdale, Northern Southland
Began in 1906, by Mark's Great Grandfather
Farmed by Mark for 35 years
Expert knowledge of our land







Farm Sustainability

Land Environment Plan Completed August 2016 Work closely with Environment Southland Recently repaired erosion on Waimea River Swamp at Aysons Block, Riparian Planting Waterways fenced off from May through to September Unfenced the remainder of the year allowing tourists and fisherman easy access to the Waimea River



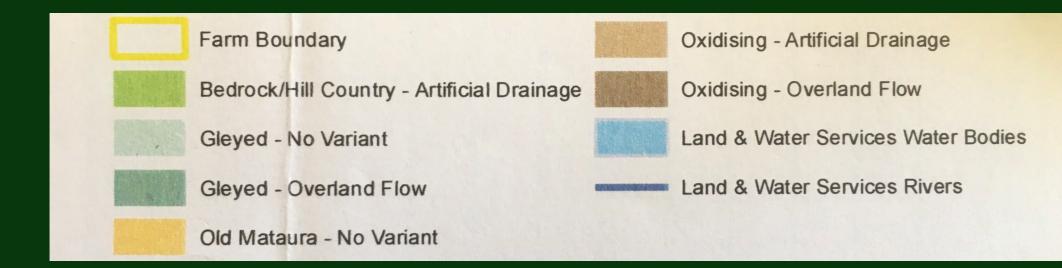
Shelter Belts In Every Paddock

Specific Parts Of The Plan Commented On:

Polices 4-12 - Physiographic Zones

Not accurate for our property The zoned Old Mataura is not free draining It is wet and unmanageable without tiles and mole-ploughing Seek a reclassification





Rule 22 - Diary Conversions

 This rule excludes the possibility of a diary conversion on the Home Block
 A diary farm is manageable across varying physiographic zones within the same landholding
 Wintering cows off farm and/or wintering sheds

0

Change to the Plan that all diary conversions are discretionary activities and not excluded One rule for all Devalues land Rule 70, Stock Exclusion
 Rule 23, Intensive Winter Grazing (Opposing the 20ha limit)
 Policy 30, Rule 13 Appendix N, Subsurface Drains (Picture Following)
 Appendix N, Management Plan Requirements

Tile Map - The fine black lines represent the vast network of tiles aiding drainage in the winter.



Conclusion:

Agree with the idea of the Plan
Farmers are generally compliant
Farmers do respect the environment
The Plan should not target low emitting farmers